

Datasheet EE364

Moisture in Oil Sensor





EE364

Moisture in Oil Sensor

The compact moisture in oil sensor is designed for reliable online monitoring of the moisture in transformer, engine, lubrication or hydraulic oil as well as in diesel fuel. Besides the accurate measurement of water activity (aw) and temperature (T), the EE364 calculates the absolute water content (x) of the oil in ppm.

Outstanding Measurement Performance

The sensor employs high end E+E humidity sensing elements which feature outstanding long term stability and high resistance to pollution.

Functional Design

The small size and robust stainless steel enclosure, together with the choice of process connections allow easy and space-saving installation.

Analogue and Digital Outputs

The a_w, T and x measured data is available on two freely configurable 4 - 20 mA analogue outputs and on the RS485 interface with Modbus RTU protocol. The wide scaling range of the analogue output facilitates the EE364 implementation in existing monitoring and control systems.

Configurable and Adjustable

The setup and adjustment of the EE364 can be easily performed with an optional configuration adapter and the free EE-PCS Product Configuration Software.



EE364 with G 1/2" ISO thread

www.epluse.com v1.8 / Modification rights reserved | 2

Features

Outputs

- 2 x 4 20 mA output, wide scaling range
- Modbus RTU
- Industrial M12x1 connector

Configurable and adjustable

- Service interface
- Free configuration software

Measurement performance

- Water activity (a_w), water content (x), temperature (T)
- Oil temperature -40...+100 °C (-40...+212 °F)
- Suitable for transformer, lubrication and hydraulic oil, as well as for diesel fuel



Mechanical construction

- Stainless steel enclosure and filter cap
- Pressure tight up to 20 bar (290 psi)
- Process connection with ISO or NPT thread
- IP65/NEMA 4X

Inspection certificate

According to DIN EN 10204-3.1

Features

Measurement Water activity a_w/Water content x

The moisture in oil can be expressed in absolute or relative terms.

Water activity a_w is the relative measure for moisture in oil. It represents the ratio between the actual amount of dissolved water and the maximum possible amount of dissolved water in the oil at a certain temperature. The a_w value indicates the degree of saturation of the oil. $a_w = 0$ indicates completely dry oil, $a_w = 1$ indicates fully saturated oil. The water activity is independent of the type of oil and shows how close to saturation is the oil at any moment in time.

Water content x is an absolute measure for the amount of water in the oil (dissolved, emulsified or separated). The water content is usually expressed in ppm or mg water/kg oil and it is independent from the oil temperature. For assessing the degree of saturation, x must be regarded together with T.

EE364 calculates x based on the measured a_w and T values. The calculation is oil dependent and requires a set of oil specific parameters. E+E offers the service of determining the oil specific parameters, see section "Accessories" below. The parameters can be set upon order or uploaded to EE364 using the EE-PCS Product Configuration Software (available at www.epluse.com/configurator).

Sensor Leads Protection

In certain applications, the oil can become corrosive over time, for example due to continuous contamination of lubricating oils by salt water in the maritime environment. In such demanding applications, the E+E proprietary protection of the sensing element leads can significantly extend the service life of the sensor.

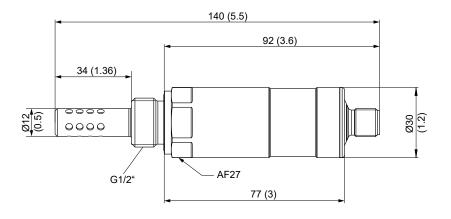
www.epluse.com

Dimensions

Values in mm (inch)

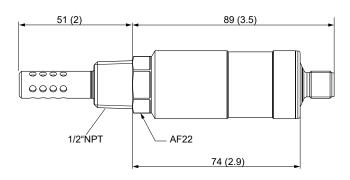
Thread

ISO



Thread

NPT



Technical Data

Measurands

Water Activity (a_w) / Water Content (x)

Measuring range		01 aw 0100 000 ppm; actual range depends on the oil type, for non-mineral transformer oil, specific solubility parameters are needed (ppm output is valid in the range 0100 °C (32212 °F))	
Accuracy ¹⁾ @ 20 °C (68 °F)	(00.9 a _w) (0.91 a _w)	±0.02 a _w ±0.03 a _w	
Response time t ₉₀ , typ. @ 20 °C (68 °F) in still oil		10 min.	

¹⁾ The accuracy statement includes the uncertainty of the factory calibration with an enhancement factor k=2 (2 x standard deviation).

The accuracy was calculated in accordance with EA-4/02 and with regard to GUM (Guide to the Expression of Uncertainty in Measurement).

Technical Data

Measurands

Temperature (T)

Measuring range, max. HMI1 HMI2	-40+80 (-40+176 °F) -40+100 °C (-40+212 °F)
Accuracy ¹⁾ @ 20 °C (68 °F) in oil	±0.2 °C (±0.36 °F)
Resolution	0.01 °C (0.18 °F)

¹⁾ The accuracy statement includes the uncertainty of the factory calibration with an enhancement factor k=2 (2-times standard deviation).

The accuracy was calculated in accordance with EA-4/02 and with regard to GUM (Guide to the Expression of Uncertainty in Measurement).

Outputs

Analogue

Two scalable outputs	2x 4 - 20 mA	3-wire	R _L < 500 Ω	R _L = load resistance
Resolution	2 μΑ			

Digital

Digital interface	RS485 (EE364 = 1 unit load)	
Protocol	Modbus RTU	
Factory settings	9 600 Baud, parity even, 1 stop bit, Modbus address 243	
Supported Baud rates ¹⁾	9 600, 19 200 and 38 400	
Measured data types	FLOAT32	

¹⁾ Find more details about communication settings in the User Manual and the Modbus Application Note AN0103 at <u>www.epluse.com/ee364</u>.

General

Power supply class III (III) USA & Canada: Class 2 supply necessary	10*) - 28V DC *) 10V+0.02*RL	RL = load resistance		
Power consumption	<20 mA + load current			
Electrical connection	M12x1 plug 8 poles			
Filter Material	Stainless steel 1.4404 (AISI 316L), perforated			
Pressure working range	020 bar (0290 psi)			
Temperature working range Storage Ambience Oil				
Enclosure Material Protection rating				
Electromagnetic compatibility	EN 61326-1 EN 61326-2-3 Industrial environment FCC Part15 Class A ICES-003 Class A			
Conformity	CE CA			
Configuration software	EE-PCS Product Configuration Software Free download from www.epluse.com/configurator .			

www.epluse.com

Ordering Guide

Positon 1: Sensor

Feature	Description	Code
		EE364-
Process connection	G 1/2" ISO thread	PA1
	1/2" NPT thread	PA2
Fluid temperature	-40+80 °C (-40+176 °F)	HM1
	-40+100 °C (-40+212 °F)	HM2
Sensing element	Without	No code
Filter	Sensor leads protection	C2
Filter	Stainless steel, for flow <1 m/s (<3.28 ft/s)	F13
	Stainless steel, for flow >1 m/s (>3.28 ft/s)	F18
Accessories	Without	AC0
	M12x1 cable socket, for self assembly	AC2
Output 1 measurand	Water activity a _w []	No code
	Water content x [ppm]	MA70
	Temperature T [°C]	MA1
	Temperature T [°F]	MA2
Output 1 scaling low	0	No code
	Value	SALValue
Output 1 scaling high	1	No code
	Value	SAH <i>Value</i>
Output 2 measurand	Temperature T [°C]	No code
	Temperature T [°F]	MB2
	Water activity a _w []	MB67
	Water content x [ppm]	MB70
Output 2 scaling low	-20	No code
	Value	SBL <i>Valu</i> e
Output 2 scaling high	80	No code
	Value	SBH <i>Valu</i> e
Units (Modbus RTU)	Metric (SI)	U1
	Non-metric (US/GB)	U2
Oil parameterization for	Mineral transformer oil	No code
water content calculation	Customer specific oil	PPMxxx ¹⁾

1) Positon 2: Procedure for customer specific oil

Option	Description	Code
Oil number is known	Replace the xxx by the corresponding number	
Obtaining new oil parameters via oil analysis	Contact and provide E+E HQ the datasheet of the oil before sending us 2 litres of oil. After determination of the oil specific parameters, the corresponding oil number is available, insert this in place of the xxx.	Oil-ppmcal
Obtaining new oil parameters via saturation curve	Contact and provide E+E HQ the datasheet of the oil together with the saturation curve. After calculation of the oil specific parameters, the corresponding oil number is available, insert this in place of the xxx.	Oil-calc

www.epluse.com v1.8 / Modification rights reserved | 7

Order Example

Position 1: EE364-PA1HM1F13AC2U1

Feature	Code	Description	
Process connection	PA1	G 1/2" ISO thread	
Fluid temperature	HM1	-40+80 °C (-40+176 °F)	
Filter	F13	Stainless steel, for flow <1 m/s (<3.28 ft/s)	
Accessory	AC2	M12x1 cable socket, for self assembly	
Units (Modbus RTU)	U1	Metric (SI)	

Positon 2: Oil-ppmcal


Contact and provide E+E HQ the datasheet of the oil before sending us 2 litres of oil.

Accessories

For further information see datasheet Accessories.

Description	Code
Modbus configuration adapter	HA011013
EE-PCS Product configuration software (Free download: www.epluse.com/configurator)	EE-PCS
M12x1 8 pole cable socket for self assembly	HA010704
M12x1 8 pole shielded connection cable, socket/flying leads 1.5 m (4.9 ft) 5 m (9.8 ft) 10 m (16.4 ft)	HA010322 HA010324 HA010325
Sampling cell with shut-off function, PN40, DN25	HA050109

www.epluse.com v1.8 / Modification rights reserved | 8



Company Headquarters & Production Site

E+E Elektronik Ges.m.b.H.

Langwiesen 7 4209 Engerwitzdorf | Austria T +43 7235 605-0 F +43 7235 605-8 info@epluse.com www.epluse.com

Subsidiaries

E+E Sensor Technology (Shanghai) Co., Ltd. T +86 21 6117 6129

info@epluse.cn

E+E Elektronik France SARL

T +33 4 74 72 35 82 info.fr@epluse.com

E+E Elektronik Deutschland GmbH

T +49 6171 69411-0 info.de@epluse.com

E+E Elektronik India Private Limited T +91 990 440 5400

info.in@epluse.com

E+E Elektronik Italia S.R.L.

T +39 02 2707 86 36 info.it@epluse.com

E+E Elektronik Korea Ltd. T +82 31 732 6050

info.kr@epluse.com

E+E Elektronik Corporation T +1 847 490 0520 info.us@epluse.com



your partner in sensor technology.